

## tourliner

THE KILOMETRE KING





# Everyone has a destination. The Tourliner gets you there.

It doesn't matter where your passengers want to go, the Tourliner fulfils their needs – right from the start. The versatile Neoplan coach doesn't just look good from the outside, its extremely comfortable interior is great too and, above all else, it gets you where you want to go – fast. A reliable high-achiever at affordable prices for both long and short-haul trips.

## As diverse as its passengers – a coach for every trip.









No matter if the passengers are "just" travelling to the next town, or if they want to cross the country: with the Tourliner, you clock up the miles in comfort. And at unbelievable prices. Even the standard version of this flexible all-rounder ticks all the boxes: smooth running

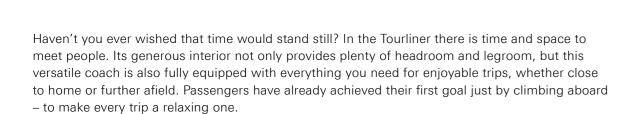
with an excellent running gear, innovative technology and no expense spared on safety. Passengers can sit back and enjoy a relaxing trip when they choose the Tourliner.



### A CLEVER AND ECONOMICAL MODULAR DESIGN WITH MODERN PRODUCTION TECHNOLOGIES

Whether you choose the 12 m, 13.26 m or 13.80 m Tourliner, your passengers will grow to love their coach on short and long journeys alike.

## Live the moment.

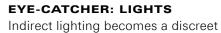












style element.



You can easily store your handbag or your laptop in the spacious racks.

### TV, REFRIGERATOR, COFFEE ... A HOME FROM HOME

The Tourliner really is a home from home with prominent monitors providing information and entertainment, a spacious 56-litre refrigerator and a practical on-board kitchen for snacks.



## One of the loveliest sights between town and country.



## And everyone says: what a great guy.



### THE DRIVER HAS EVERYTHING IN HAND ROOM TO STRETCH

Nothing was left to chance in the Tourliner cockpit: practical storage compartments in the centre console, easily accessible hatches above the driving position and lots of room for all the things a professional driver

The optional XXL sleeper cabin really does provide the driver with ample "room to stretch" on long-haul trips. So the driver starts his next shift well-rested and raring



The Tourliner steals drivers' hearts. It's a very special driving experience, with lots of room and comfort. In no small part thanks to an exclusive cockpit with customized seat and modern instrumentation. It impresses through the kind of design drivers would choose, with high-contrast display and functionality ahead of its time. Whether digital speedometer, running consump-

tion display or MMC (MAN Multimedia Coach) with navigation, whether climate control or central onboard computer, everything is clearly structured, logically arranged and within easy reach. That makes for simple reading, convenience in operation and a sure driving feel. No wonder this is the driver's bus.



## Looking forward to the next trip.

The Tourliner doesn't just look good at first glance. Take a look beneath the shiny exterior at the technical details that help the driver and improve safety. The electronic braking system (EBS) for example, doesn't just perform in tricky situations. And the intelligent on-board electronic system, the modern running gear and the independent wheel suspension on the front axle ensure safety and above-average ride comfort. The electronic stability program (ESP) also ensures the coach holds its lane in critical situations. No surprise then, that both drivers and passengers say: "We start looking forward to the next trip before we've finished this one."



### VALUE FOR MONEY POWER PACK: THE MAN ENGINE

The Tourliner opens up a world of possibilities: it already fulfils the demanding Euro 6 emission standard, which comes into force in Europe on 1 January 2014. The extremely frugal 6-cylinder common rail diesel engine has no need for additional service fluid (AdBlue®). Fascinating: extremely smooth running and low noise qualities and, at the same time, low weight. Performance: 294 kW (400 bhp), 324 kW (440 bhp) or 353 kW (480 bhp).







### COMFORTABLE BOARDING AND ALIGHTING

The wide doors and steps of the entrance and exit areas make it possible for your passengers to board and alight in comfort.

### NARROW STREETS? NO PROBLEM

The parallel-pivoting side hatches with high interior width and large boot volumes can be accessed and easily opened in the tightest of spaces

### Technical data Tourliner

### **ENGINE VARIANTS** MAN D 2066 LOH, EEV / Euro 6

R6, upright 10.518 cm<sup>3</sup> 294 kW / 400 hp at 1,900 rpm 1,900 Nm, at 1,000 – 1,400 rpm

MAN D 2676 LOH, EEV / Euro 6

R6, upright 12,419 cm<sup>3</sup> 324 kW/440 hp at 1,900 rpm 2,100 Nm, at 1,100 – 1,400 rpm

### TRANSMISSION

- 6-speed manual transmission (standard)
- MAN "TipMatic<sup>®</sup>", automated 12-speed manual transmission with "Easy-Start"

### RUNNING GEAR

Braking system

Disc-brake system with EBS

Front axle

Multi-link independent wheel suspension 10 m<sup>3</sup> VOS-08-B-01

Rear axle

Rigid axle MAN HY-1336-B 01 with longitudinal links and wishbones GENERAL

Max. permissible weight

18,000 kg

Luggage compartment volume

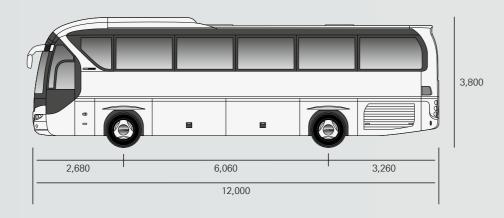
### PASSENGER COMPARTMENT

No. of doors

Seating spaces

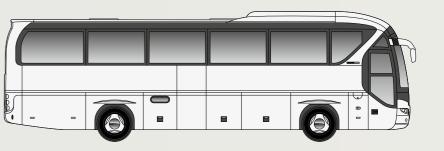
up to 49 + 1 + 1











## Technical data Tourliner C

### ENGINE VARIANTS MAN D 2676 LOH, EEV / Euro 6

R6, upright 12,419 cm<sup>3</sup> 324 kW/440 hp at 1,900 rpm 2,100 Nm, at 1,100 – 1,400 rpm

MAN D 2676 LOH, EEV / Euro 6 R6, upright

12,419 cm<sup>3</sup>

353 kW/480 hp at 1,900 rpm 2,300 Nm, at 1,100 – 1,400 rpm

### TRANSMISSION

- 6-speed manual transmission (standard)
- MAN "TipMatic<sup>®</sup>", automated 12-speed manual transmission with "Easy-Start" (standard with 353 kW)

### RUNNING GEAR

**Braking system** 

Disc-brake system with EBS

Front axle

Multi-link independent wheel suspension 10,7 m<sup>3</sup> VOS-08-B-01

Rear axle

Rigid axle MAN HY-1336-B 01 with longitudinal links and wishbones

Trailing axle

Rigid axle NOL-06-B-01 with longitudinal up to 55 + 1 + 1 links and wishbones

Seating spaces

No. of doors

GENERAL

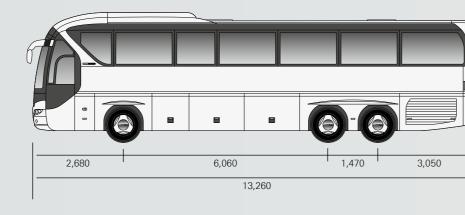
24,900 kg

Max. permissible weight

Luggage compartment volume

PASSENGER COMPARTMENT

13,260 mm Length Width 2.550 mm Height inc. A/C unit 3.800 mm Turning circle 20,700 mm Wheelbase 6,060 / 1,470 mm 2.680 mm Front overhang Rear overhang 3,050 mm Standing height centre aisle 2,153 mm









### Technical data Tourliner

### **ENGINE VARIANTS** MAN D 2676 LOH, EEV / Euro 6

R6, upright 12.419 cm<sup>3</sup> 324 kW/440 hp at 1,900 rpm 2,100 Nm, at 1,100 – 1,400 rpm

MAN D 2676 LOH, EEV / Euro 6 R6, upright

12,419 cm<sup>3</sup> 353 kW/480 hp at 1,900 rpm 2,300 Nm, at 1,100 – 1,400 rpm

### TRANSMISSION

- 6-speed manual transmission (standard)
- MAN "TipMatic®", automated 12-speed manual transmission with "Easy-Start" (standard with 353 kW)

### RUNNING GEAR

**Braking system** 

Disc-brake system with EBS

### Front axle

Multi-link independent wheel suspension 11,5 m<sup>3</sup> VOS-08-B-01

### Rear axle

Rigid axle MAN HY-1336-B 01 with longitudinal links and wishbones

### Trailing axle

Rigid axle NOL-06-B-01 with longitudinal up to 59 + 1 + 1links and wishbones

Max. permissible weight

24,900 kg

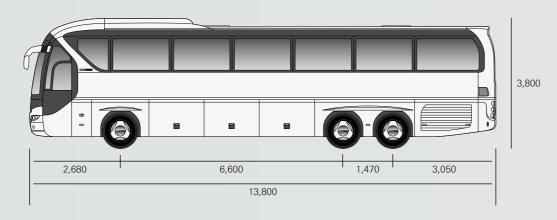
GENERAL

Luggage compartment volume

PASSENGER COMPARTMENT No. of doors

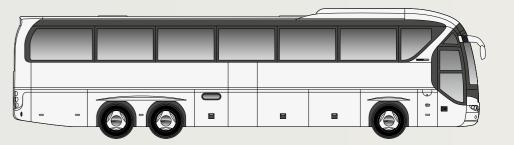
Seating spaces

13,800 mm Length Width 2.550 mm Height inc. A/C unit 3.800 mm Turning circle 22,100 mm Wheelbase 6,600 / 1,470 mm Front overhang 2.680 mm Rear overhang 3,050 mm Standing height centre aisle 2,153 mm









# MAN TRUCK & BUS AG A member of the MAN Group Postfach 50/06/20

NEOPLAN

D-80976 München www.neoplan-bus.com

Subject to technical amendments. Inaccuracies possible. The images may

include items of special equipment that are not installed as standard.

Tour\_0912\_en